Comparison Group: Hispanic Student Success in the 2018 Cohort*

[Weighted]

	Your College		HSS			2018 Cohort			
ltem	Variable	N	Mean	N	Mean	Effect Size**	N	Mean	Effect Size**
Item 4: In your experiences at this college during the current academic year, about how often have you done each of the following?									
1 = Never, 2 = Sometimes , 3 = Often , 4 = Very often									
4p. Worked with instructors on activities other than coursework [STUFAC]	FACOTH	507							


 * The comparison group and cohort columns on this page EXCLUDE your college.

** T-test: 2-tailed

If a row contains less than 50 respondents, interpret the comparison results cautiously.

Comparison Group: Hispanic Student Success in the 2018 Cohort*


[Weighted]



 * The comparison group and cohort columns on this page EXCLUDE your college.

** T-test: 2-tailed

If a row contains less than 50 respondents, interpret the comparison results cautiously.




 * The comparison group and cohort columns on this page EXCLUDE your college.

** T-test: 2-tailed

If a row contains less than 50 respondents, interpret the comparison results cautiously.

Comparison Group: Hispanic Student Success in the 2018 Cohort*

[Weighted]



 * The comparison group and cohort columns on this page EXCLUDE your college.

** T-test: 2-tailed

If a row contains less than 50 respondents, interpret the comparison results cautiously.

= So24.000 rg f 108 283.2 Td (3)Tj كَوْمَ الْمَعْنَانِينَ اللَّهُ اللَّهُ عَلَيْتَهُ اللَّهُ عَلَيْتَهُ عَلَيْتَهُ اللَّهُ عَلَيْتَهُ عَلَيْتَ عَلَيْتَهُ عَلَيْتَهُ عَلَيْتَ عَلَيْتَهُ عَلَيْتَهُ عَلَيْتَهُ عَلَيْتَهُ عَلَيْتَهُ عَلَيْتَهُ عَلَيْتَهُ عَلَيْتَهُ عَلَيْتَهُ عَلَيْتَ عَلَيْتَهُ عَلَيْتَ عَلَيْتَهُ عَلَيْتَ عَلَيْتَ عَلَيْتَ عَلَيْتَ اللَّهُ عَلَيْتَ عَلَيْتَ اللَّهُ عَلَيْتَ عَلَيْتَ عَلَيْنَا اللَّهُ عَلَيْتَ الْعَلَيْنَ عَلَيْتَ اللَّهُ عَلَيْتَ الْعَلَيْنَ عَلَيْنَا عَلَيْنَ عَلَيْنَا الْعَلَيْنَا عَلَيْنَا عَلَيْنَا الْعَلَيْنَا عَلَيْنَا عَلَيْ عَلَيْ عَلَيْنَا عَلَيْنَا عَلَيْنَا عَلَيْ عَلَيْ عَلَيْ عَلَيْ عَلَيْنَا عَلَيْ عَلَيْنَا عَلَيْ عَلَيْ عَلَيْنَا عَلَيْ عَلَيْنَا عَلَيْ عَلَي مَعْلَيْنَا عَلَيْنَا عَلَيْكَ عَلَيْنَا عَلَيْ عَلَيْ عَلَيْنَا عَلَيْ عَلَيْ عَلَيْنَا عَلَيْ عَلَيْكَ عَلَيْ عَلَيْ عَلَيْ عَلَيْ عَلَيْ عَي			e (201 ohort*	8 Adr					
	[Weighted]								
								2018 Cohort	
Item	Variable		n			ct ;**	N	Mean	Effect Size**
n 23: How likely is it that the following issues would cause you to withdraw from class or from this co	ollege?								
Not likely , 2 = Somewhat likely , 3 = Likely , 4 = Very likely									
. Working full-time	WRKFULL	4					201	2.20	
. Caring for dependents	CAREDEP	4					881	1.	
. Ac8aanicaltyBarre Bit Bod 0.000 0.000 0.0.2000 0.032447(2 Bt 1)38470.000 0.000 0.000 1332 4.2 Tf 13d 0i	ACADUNP	4		72	1.76		290,435	1.	
. Lack o£16110aâc38882 re B* []0 d 0.000 0.000 0.0.96 0. 332 4 re B* []0 d 0.000 0.000 0.0000 rg 1332 4.2 Tf 13d 0i	LACKFIN	4	6	39,917	2.44		291		
. Tran 2514 2017. 3012 ()) 35.52 43.2 0.48 re B* []0 d []	0 TRADISEBR2.96 0.4	823.04492e.48 v	v []0 d204 1 0 j []0) dT a l9(,,94 }n3/3	1213427.2 Tf	138.ri	292	•	
n 24									
Nutat wery , 2 = Somewhat , 3 = Quite a									

Comparison Group: Hispanic Student Success in the 2018 Cohort*

[Weighted]

		Your College		HSS			2018 Cohort		
Item	Variable	N	Mean	N	Mean	Effect Size**	N	Mean	Effect Size**
Item 30									
1 = D or lower , 2 = C , 3 = B , 4 = A									
30. In what range was your overall high school grade point average (GPA)?	HSGPA	471	2.74	36,861	2.97	-0.30**	271,437	2.98	-0.31**
Item 32: During the current academic term, how many classes are you taking •									
0 = None, 1 = 1, 2 = 2, 3 = 3, 4 = 4, 5 = 5 or more									
32a. Face-to-face (a class in which all instruction is face-to-face in a classroom)	NUMCLF2F	499	2.32	39,968	2.63	-0.25**	291,640	2.68	-0.27**
32b. Online (a class in which all instruction is online)	NUMCLOL	460	0.41	37,968	0.37		276,950	0.46	
32c. Hybrid (a class that is a mixture of face-to-face and online instruction)	NUMCLHYB	469	0.41	37,536	0.32		274,489	0.39	
Item 33									
0 = None , 1 = 1€14 credits , 2 = 15€29 credits , 3 = 30€44 credits , 4 = 45€60 credits , 5 = Over 60 credits									
33. How many total credit hours have you earned at this college, not counting the courses you are currently taking this academic term?	TOTCREARND	498	2.01	39,920	2.06		291,597	2.12	
Item 34									
1 = This is my first academic term , 2 = This is my second academic term , 3 = This is my third or fourth academic term , 4 = This is my fifth or sixth academic term , 5 = I have been enrolled more than six academic terms									
34. How many total academic terms have you been enrolled at this college?	TOTTERMS	500	2.66	40,216	2.63		294,097	2.62	
Item 36									
1 = Poor, 2 = Fair, 3 = Good, 4 = Excellent									
36. How would you evaluate your overall educational experience at this college?	OVRALLEXPER	501	3.09	40,320	3.19		295,086	3.19	

** T-test: 2-tailed

If a row contains less than 50 respondents, interpret the comparison results cautiously.